Totals

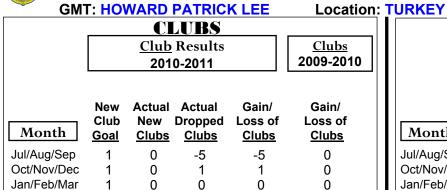
2010-2011 GMT Reports for District (or Undistricted) District 118 E

-80

-100

Jul/Aug/Sep

Current Year

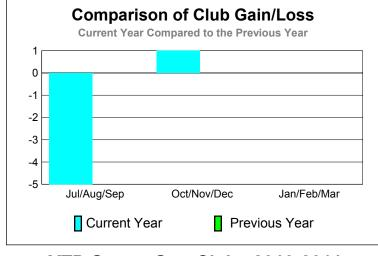


0


0

0

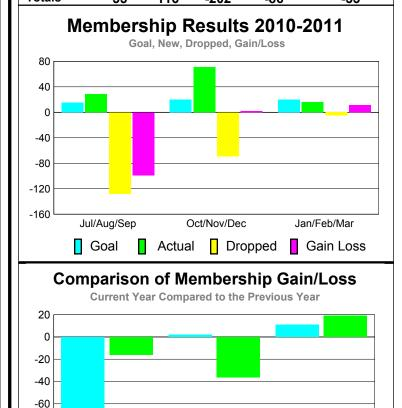
Club Results 2010-2011 Goal, New, Dropped, Gain/Loss -2 -3 Jul/Aug/Sep Oct/Nov/Dec Jan/Feb/Mar Goal Actual Dropped Gain Loss



YTD Status Quo Clubs 2010-2011



GMT CA: 4 MEMBERSHIP **Membership** Results <u>Membership</u> 2010-2011 2009-2010 Gain/ Net **Actual** Actual Gain/ Memb New Dropped Loss of Loss of Month **Memb** Goal Memb Memb Memb Jul/Aug/Sep 15 29 -128 -99 -16 Oct/Nov/Dec 71 20 -69 2 -36 Jan/Feb/Mar 20 16 -5 11 19 Totals -202 116 -86 -33



Gender Comparison 2010-2011

Oct/Nov/Dec

Jan/Feb/Mar

Previous Year

